## **OPTIFLUX 2000**

### **Electromagnetic flow sensor**



Installation, assembly, start-up and maintenance may only be performed by appropriately trained personnel.



This instrument complies with requirements of Low Voltage Directive. Instruments must not be connected to power supply before reading instructions described in the manual.



This instrument complies with the requirements of Pressure Equipment Directive. Please refer to the nameplate for operating condition limits. Instruments must not be pressurised before reading instructions described in the manual.



The responsibility as to the suitability, intended use and corrosion resistance of the used materials against the measured fluid of this device rests solely with the operator.



For use in hazardous areas, special codes and regulations are applicable. Instruments must not be connected to power supply before reading instructions described in the supplementary manual

#### Special conditions to be observed

- For ambient and process temperatures, specific product and electrical data, see Ex manual or certificate.
- For dimensions and details of the flameproof joints, the manufacturer shall be contacted.
- The tensile strength of the special fasteners is at least 700 N/mm<sup>2</sup> (property class A2-70 / A4-70).
- Use Ex e certified cable glands according a minimal IP64 rate and temperature range -40...+80°C
- All connection cables are fixed and installed correctly so adequate protection against possible damage is guaranteed.
- The instructions provided with the product shall be followed in detail to assure safe operation.
- Ex ► Type Examination Certificate: FTZU 13 ATEX 0175 X / IECEx FTZU 14.0001 X

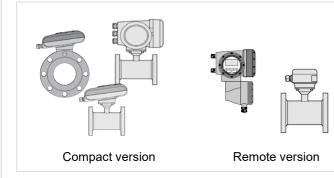


Check for damage

/ \ `

Maximum ambient and process temperatures are depending on version (e.g liner material, size), temperature and protection class and maximum surface temperature of sensor.

#### Device version(s) (example)







Check the device nameplate to ensure that the device is delivered according to your order.

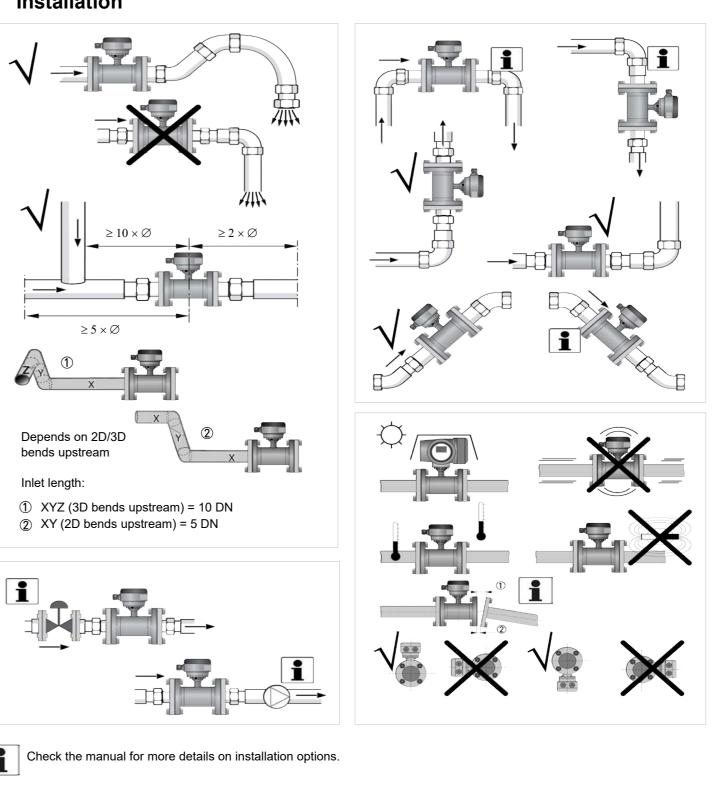
Check the Ex data on nameplate in case of an Ex version (if applicable)

#### Transport

- No special requirements
- Use the original packing of the device(s) when transporting to the installation location.



## 1 Installation



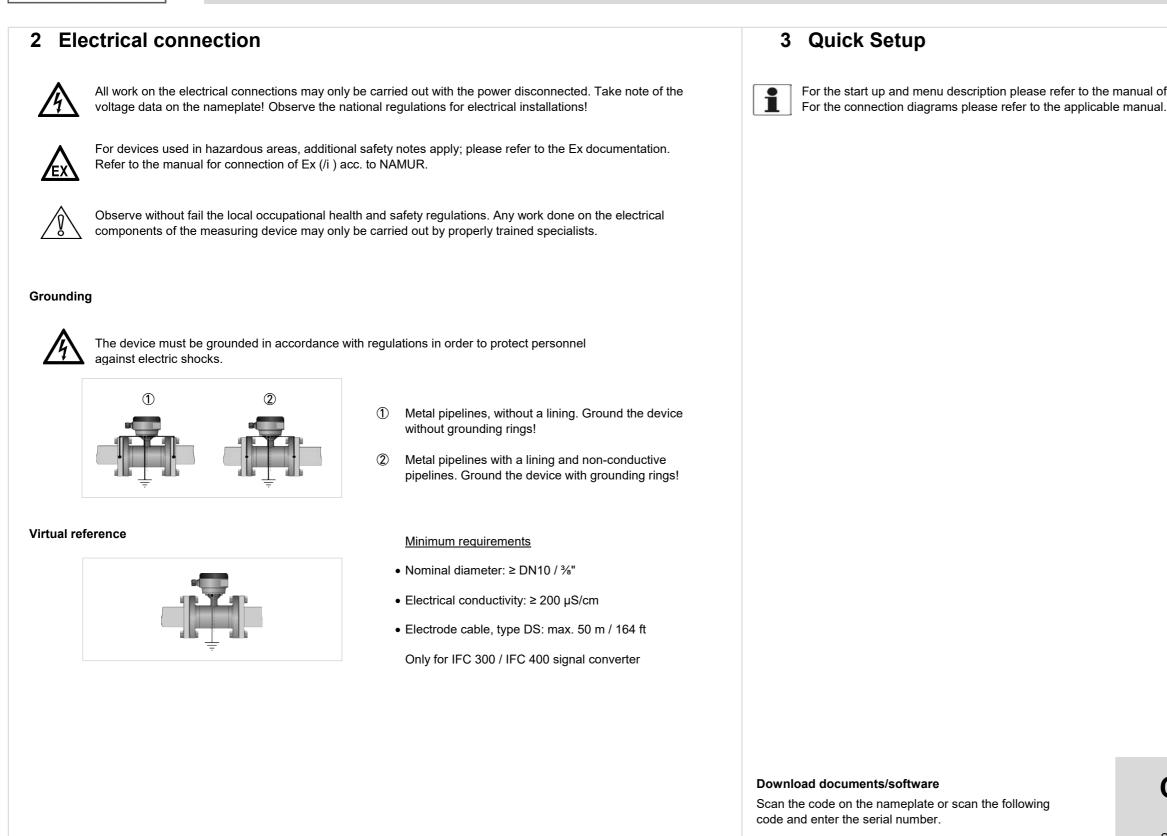




Avoid the risk of ignition as a result of electrostatic charging. Do not use the device in areas, with processes that generate high charges, with mechanical friction and cutting process, near electrostatic painting systems (spraying of electrons), with exposure of airborne powder or dust particles (pressurized systems).

#### For initial set up, we strongly recommend that you also refer to the relevant manual!

# **KROHNE**





For the start up and menu description please refer to the manual of the applicable signal converter.

# Contact

Select your country from the region / language selector to view your local KROHNE contact details on:

www.krohne.com